

Operating Weight: 6,550 kg

Product Features & Specifications

ENGINE

- EU Stage V / EPA Tier 4 Compliant
- Turbocharged
- DOC+DPF+SCR Exhaust After Treatment
- Automatic Fuel Bleed System
- Double Element Air Cleaner
- Automatic Deceleration
- High Capacity Fuel Tank
- Engine Safety Start System on Left Console
- Engine Auto Stop
- Fuel Transfer Pump
- Parking Brake

ELECTRICAL

- 5.7" Color Multi-Informational Display
- Sealed Rocker Switches
- 12 volt System with 80 amp Alternator
- LED Light Package 1; Forward Facing and Front Cab (optional)
- LED Light Package 2; Forward Facing, Front and Rear Cab (optional)
- Travel Alarm
- Beacon Lamp Switch
- TFM (Takeuchi Fleet Management; GPS)*
- TSS (Takeuchi Security System; Immobilizer) (optional)*
- Rear View Monitor

UNDERCARRIAGE AND FRAME

- Double Flanged Track Rollers
- 2-Speed Travel with Automatic Shift
- High Torque Planetary Final Drive
- 450 mm Rubber Crawlers

OPERATOR'S STATION

- ROPS/FOPS (TOP Guard, Level II)
- Deluxe High Back Adjustable
 Suspension Seat with Head Rest
- 12V Power Outlet
- 2" Retractable Seat Belt
- Cab with Front / Rear Windshield Wiper and Washer, Skylight with Sunshade, Radio with Bluetooth
- Air Conditioner (optional)

HYDRAULIC & WORKING EQUIPMENT

- Hydraulic Joystick Controls
- Hydraulic Tank w/ Fluid Sight Gauge
- Air Breather, Hydraulic Tank
- 180 Degree Turning Dump

TAKEUCHI FLEET MANAGEMENT

- Minimize Downtime
- Remote Diagnostics
- Utilization Tracking
- Proactive Maintenance
- Control Cost





*Functions may not be available in all countries, so please consult your Takeuchi dealer for details.

TOUGH, POWERFUL, RELIABLE









The new TCR50-2 crawler dumper offers greater functionality, performance, comfort and serviceability. With an ample 65 degree dumping angle and 3,700 kg maximum loading weight, operator always get a lots of soil discharged with just a single dumping stroke. 180 degree turning dump for efficient sideways dumping reduces the need for unskilled operator to continually reposition the machine and it prevents early wear of rubber tracks.

A completely redesigned operator's station features an intuitive 5.7" color multi-informational display with standard camera view function, hydraulic joystick controls, adjustable suspension seat, powerful air conditioner, radio with USB support and large cup holder for superior operator comfort and less fatigue. Hydraulic joystick controls deliver smooth operation for travel function and dump body function while foot throttle allows more economic and intuitive operation for engine speed.

Wide opening maintenance cover provides exceptional access to engine and routine inspection points.

Standard fuel transfer pump enables operator to refill the tank with fuel more easily and quickly.



OPERATING PERFORMANCE	
Operating Weight	6,550 kg
Dump Body Capacity - Heaped	2.055 m³
- Struck	1.15 m³
Maximum Loading Weight	3,700 kg
Travel Speed	
1st	7.0 km/h
2nd	9.5 km/h
Gradeability	30°
Ground Pressure - with Dump Body Full	42.0 kPa
- with Dump Body Empty	27.0 kPa
Travel Traction Force	36.1 kN

HYDRAULIC SYSTEM	
P1.P2	Variable Displacement Pump
Flow Rate	122.5 L/min
Relief Pressure	34 5 MPa

ENGINE	
Make / Model	Yanmar 4TNV94FHT
Engine Displacement	3,053 ml
Rated Output (ISO 14396)	88.4 kW / 2,500 min ⁻¹
Maximum Torque	410.0 Nm / 1,700 min ⁻¹
Alternator	12 V - 0.96 kW
Battery (IEC 60095-1)	12 V - 90 A • h

FLUID CAPACITIES		
Engine Lubrication	10.5 L	
Cooling System	18.5 L	
Fuel Tank Capacity	127.0 L	
Hydraulic Reservoir Capacity	44.0 L	
Hydraulic System Capacity	84.0 L	
DEF Tank Capacity	13.8 L	

SAFETY AND HEALTH	
Vibration Levels	
Hand / Arm	$\leq 2.5 \text{ m/s}^2$
Body	$\leq 0.5 \text{ m/s}^2$
Noise Level	
Sound Power Level	Lwa 102 dB

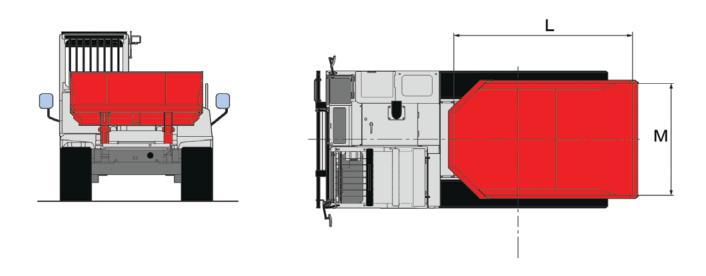


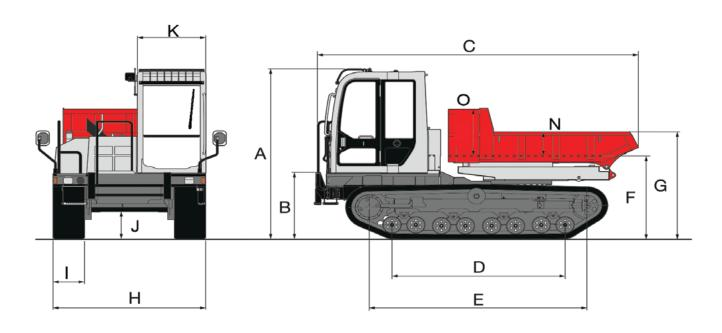




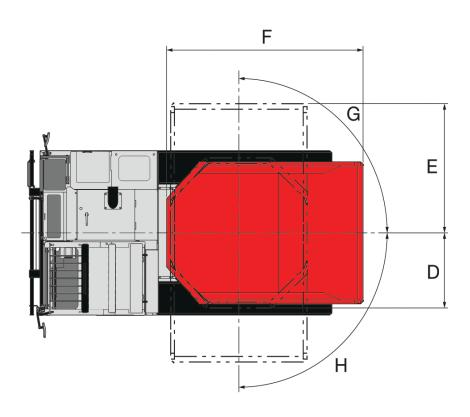


TCR50-2 CRAWLER DUMPER





MACHINE DIMENSIONS	
A Overall Height	2,725 mm
B Height of Bumper	1,040 mm
Overall Length 4,660 mm	
D Length of Track Ground 2,500 mm	
E Track Base 3,145 mm	
F Dump Body Floor Height	1,330 mm
G Dump Body Flap Height from the Ground	1,715 mm
H Overall Width	2,200 mm
□ Track Shoe Width	450 mm
J Ground Clearance of Undercarriage	435 mm
K Cab Width	990 mm
L Dump Body Length (Inside)	2,615 mm
M Dump Body Width 1,795 mm	
N Height of Dump Body Gate	385 mm
 Height of Dump Body Front Gate 	750 mm

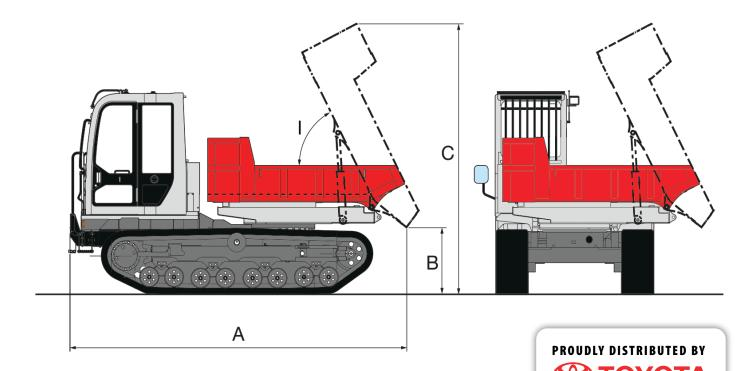


	Operating Dimensions
Α	4,680 mm
В	885 mm
С	3,610 mm
D	1,005 mm
E	1,730 mm
F	2,735 mm
G	90°
Н	90°
I	65°

MATERIAL HANDLING

1800 425 438

toyotatakeuchi.com.au



© 2020 Takeuchi MFG. Co., Ltd. All Rights Reserved. In accordance with our established policy of continued improvement, specifications and features are subject to change without notice. Pictures may show options other than standard equipment.

FORM: TCR50-2 Crawler Dumper Spec Sheet - Jan. 2020